030-0500 Pivoting Catch Compartment Latch




030-0550 Heavy Duty Pivoting Catch Compartment Latch



This latch was specifically designed for storage and compartment door for off-road vehicles including agricultural and construction equipment and industrial enclosures. It features a pivoting hook latching design and a reverse paddle design that is suited for top hinged doors and resistance to the insertion of foreign objects.

DESIGNED FOR:

- On or off-highway vehicle applications construction, mining, agricultural
- Service and utility truck body doors
- Electrical switch and transformer boxes





Global Locations:

TriMark Corporation

500 Bailey Avenue P.O. Box 350 New Hampton, Iowa 50659 United States Tel: 641-394-3188 Fax: 641-394-2392 1-800-447-0343 www.trimarkcorp.com

TriMark Europe

Cedar Court Walker road Bardon Hill Coalville LE67 1TU United Kingdom Tel: +44(0)1530 512460 Fax: +44(0)1530 512461 www.trimarkeu.com

Tri*Mark* (Xuzhou)

Building À5 Jingwu Road Xuzhou Economic Development Zone Xuzhou, Jiangsu 221004 PR China Tel: +86 516 8773 0018 Fax: +86 516 8773 0058 www.trimarkcn.com

TriMark Corporation

TriMark

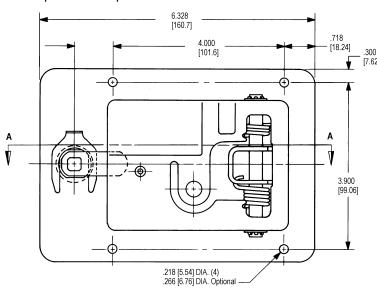
A TriMark.

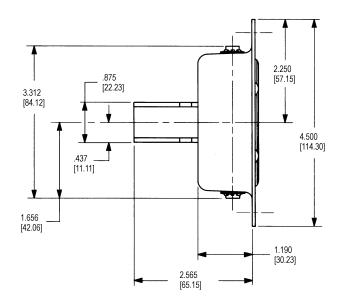
FEATURES/BENEFITS:

- Pivoting catch allows relative movement between the door and frame when the vehicle frame flexes
- Components are spring loaded internally to minimize effects of vibration
- Reverse paddle design of the compartment latch is suited for top hinged doors and provides resistance to insertion of foreign objects
- Two levels of performance/duty: the heavy duty version (030-0550) provides a higher level of resistance to vibration and wear

AVAILABLE:

- Key locking keyed alike with most common key codes to match paddle actuators used for operator enclosures
- Non-locking
- Padlockable for increased security
- Optional hole patterns





030-0500 Pivoting Catch Compartment Latch

MATERIAL:

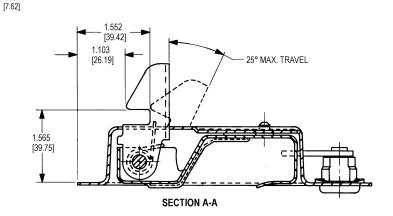
• All steel reinforced construction

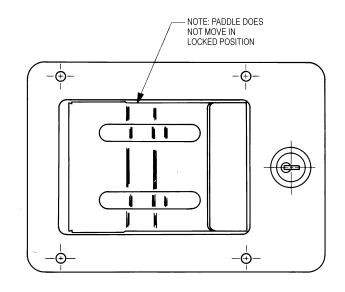
FINISH:

- Zinc plate, clear chromate conversion coat for maximum paint adhesion and resistance to rust
- Black powder coat

INSTALLATION:

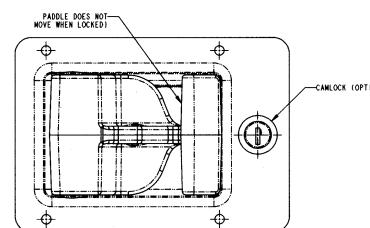
- Lock cylinder may be installed after the latch has been assembled into the door and painted
- (4) 3/16" M4 diameter steel "pop" rivets or 1/4-20 M6 screws (not included)





A TriMark Heavy Duty Pivoting Catch Compartment Latch

030-0550



2X 4.000

[101,6]

.884 [22.45]

030-0550 FEATURES:

- The high strength steel laminated hook resists wear and increases strength
- Heavy duty zinc die-cast paddle resists deformation
- Retrofits the same cutout as the 030-0500 Pivoting Catch Compartment Latch

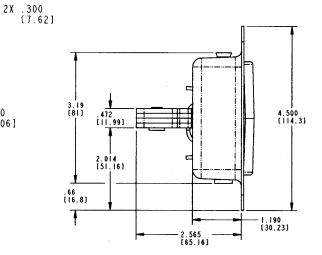
-CAMLOCK (OPTIONAL)

.718 [18.24]

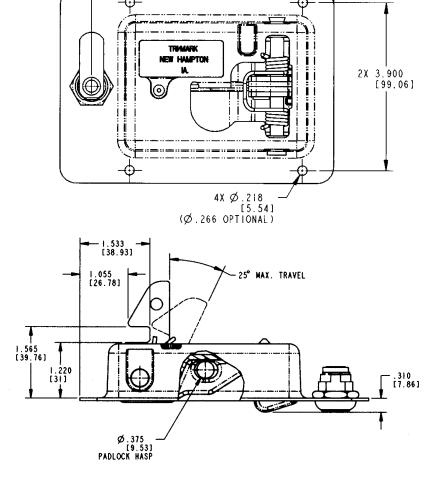
2 X

CAUTION: Latch does not meet FMVSS 206 (ECE R11) load requirements.

Individual part dimensions are for reference only. Refer to individual part drawings for complete dimensions, specifications, and installation procedures. Engineering assistance and application drawings are available.



For more information visit www.trimarkcorp.com





030-0550

RECOMMENDATIONS FOR SIZE AND POSITION OF STRIKE MADE FROM ANGLE MATERIAL

